18X16X8 PREMIUM LINE





Features & Benefits

- Quality material bases, opaque covers and clear covers are all made of high-impact, UV resistant polycarbonate.
- Flexible interior mounting features the unique and patented Integra adjustable depth "T-Rail" back panel mounting system (back panel and adjustable brackets sold separately).
- **Wide range** of sizes, configurations and accessories provides capabilities for every application.
- Brass inserts in corner bosses for easy component installation.
- **Standard color** light gray with a gloss finish.
- **UL-50 / c-UL Listed** (files # E229365, # E207562)













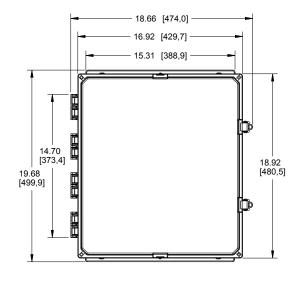
Mechanical & Thermal	Test Spec.	Unit	Rating
Instrumented Dart Impact @ 73° F	-	in-lbs	565
Falling Ball Impact @ 73° F	UL-746	in-lbs	900
Deflection Temperature @ 264 psi	ASTM D648	Deg. F	270
Modulus of Elasticity	ASTM D790	ksi	340
Temperature Range	-	Deg. F	-40 to 265
Flame Rating - UL	UL 94	-	5VA
Outdoor UV Exposure	UL	-	F1

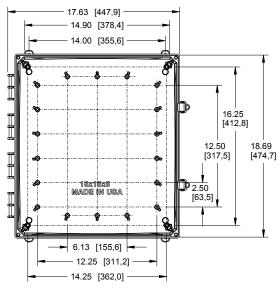
Part Number	4X IP66	6P IP68	Hinged Cover	Screw Cover	Opaque Cover	Clear Cover	Mounting Feet	Mounting Flange	Stainless Steel Locking Latch	Non-Metallic Locking Latch
H181608S	✓	✓		✓	✓		✓			
H181608SC	✓	✓		✓		✓	✓			
H181608SF	✓	✓		✓	✓			✓		
H181608SCF	✓	✓		✓		✓		✓		
H181608H	✓		✓	✓	✓		✓			
H181608HC	✓		✓	✓		✓	✓			
H181608HF	✓		✓	✓	✓			✓		
H181608HCF	✓		✓	✓		✓		✓		
H181608HLL	✓		✓		✓		✓		✓	
H181608HCLL	✓		✓			✓	✓		✓	
H181608HFLL	✓		✓		✓			✓	✓	
H181608HCFLL	✓		✓			✓		✓	✓	
H181608HNL	✓		✓		✓		✓			✓
H181608HCNL	✓		✓			✓	✓			✓
H181608HFNL	✓		✓		✓			✓		✓
H181608HCFNL	✓		✓			✓		✓		✓
H181608H-6P	✓	✓	✓	✓	✓		✓			
H181608HC-6P	✓	✓	✓	✓		✓	✓			
H181608HF-6P	✓	✓	✓	✓	✓			✓		
H181608HCF-6F	· ✓	✓	✓	✓		✓		✓		

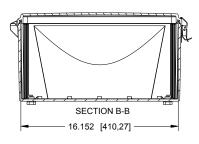
★ POPULAR CONFIGURATIONS: Most popular configurations are available for *QuickShip*. Please send requests to customerservice@integraenclosures.com to take advantage of our *QuickShip* option.

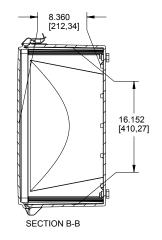


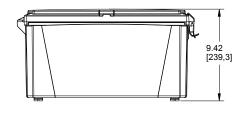
18X16X8 PREMIUM LINE











[Bracketed dimensions in mm]

TORQUE SPECIFICATIONS:

Mounting Feet - 1/4"- 20×0.5 " SS countersunk Phillips drive screws (torque limit = 32 in lbs) **Covers/Doors** - #10-32 × 0.75" SS pan Phillips drive screws (torque limit = 10 in lbs) **Panels** - #10-32 × 0.375' pan Phillips drive screws (torque limit = 10-15 in lbs)

Register online to download detailed drawing files at www.integraenclosures.com

Accessories for 18x16x8 (For complete accessories, see pages 81-85)



Back Panels

ABP1816 - Aluminum panel SBP1816 - Steel panel PVCBP1816 - PVC panel



Aluminum Swing Panel Kits

ABP-1816-USOPK - Complete kit ABP-1816USP - Panel only USOPK - Hardware only



Back Panel Adjustment Kit

BPAKG - Gray, Set Screw BPAKB - Black, Set Screw UBPAKG - Gray, Thumb Screw UBPAKB - Black Thumb Screw



Air Vents / Fan Shrouds

VENT 3 - Aluminum louvered **VENT 2** - Outdoor labyrinth

FS KIT1 - 1 piece kit FS KIT2 - 2 piece kit



Steel Swing Panel Kits

SBP-1816-USOPK - Complete kit SBP-1816USP - Panel only USOPK - Hardware only



Cord Grips

IP68/NEMA 4X/6P rated See page 78 for more details and part numbers.



Din Rail

DIN 16 - 2 rails, 4 screws



Pole Mounting Kit

PMKG-216 - 2" pole PMKG-316 - 3" pole PMKG-416 - 4" pole PMKG-1216 - 12" pole



Mounting Feet & Flange Kits

MFKG - Premium line feet MFKSS - Stainless steel feet MFLK16 - 16" Flange kit